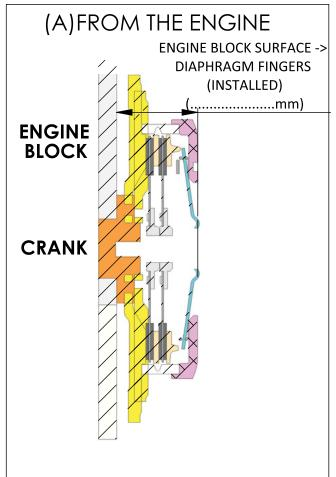




TSB-203 CLUTCH RELEASE BEARING SETUP & CHECK









CALCULATED VALUES MUST BE EQUAL TO OR LARGER THAN THE VALUES ON THE RIGHT

ROOM FOR CLUTCH WEAR = B-A= ≥ 5mm

CLUTCH RELEASE TRAVEL = A-C =≥ 10mm

















Scan QR to view Clutch Tech video

